# SSF-41 STAINLESS STEEL DRAINAGE (FLAP) GATES

- SPIGOTBACK, FLATBACK OR FLANGEBACK
- SIZES 12" 84" (CUSTOM SPIGOT SIZES AVAILABLE)
- SEATING HEADS TO 30 FEET\*
- A CORROSION-RESISTANT RUST-PROOF AUTOMATIC DRAINAGE GATE DESIGNED FOR FLANGE MOUNTING OR WALL MOUNTING
- J-BULB NEOPRENE ADJUSTABLE SEATS PROVIDE EXCELLENT SEALING AGAINST RETURN FLOW.
- FRAME, COVER, RETAINER RING, HINGE ARM, AND PIVOT LUG ARE OF STAINLESS STEEL. GATE HARDWARE IS STAINLESS STEEL.
- FLATBACK FOR MOUNTING TO HEADWALL.
- FLANGEBACK TO MATE WITH 25# OR 125# PIPE FLANGE.

* Recommended	Maximum	Seating	Heads
8" - 30"	30 Feet		

36" - 42" 20 Feet 48" - 60" 15 Feet 66" - 84" 10 Feet



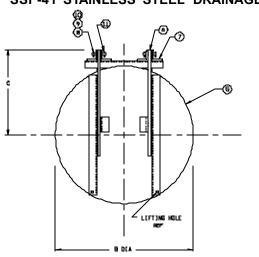
SSF-41 SPIGOTBACK

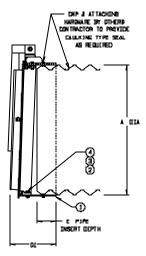




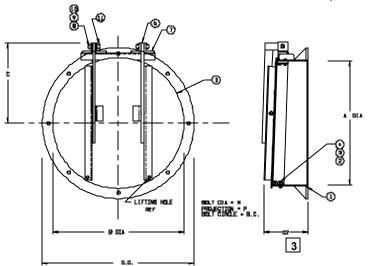


### SSF-41 STAINLESS STEEL DRAINAGE (FLAP) GATE - SPIGOTBACK



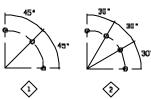


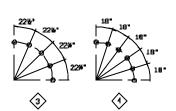
SSF-41 DRAINAGE (FLAP) GATE FLATBACK (FLANGEBACK SIMILAR BUT WITH ASA STANDARD FLANGE DIMENSIONS)



PARTS LIST						
No.	Name					
1	Frame					
2	Seat					
3	Retainer Ring					
4	Hex Hd. Bolt/Nut					
5	Cover					
6	Hinge Arm					
7	Pivot Lug					
8	Hex Hd. Bolt/Nut					
9	Hinge Pin					
10	Bushing					
11	Washer					
12	Spring Pin					

- 1. Add grout pad thickness to anchor bolt projection.
- 2. Also available with flange and drilling to attach to a 125# standard pipe flange.
- 3. If grout pad mounting is used add grout thickness to dimension.





DIMENSIONS IN INCHES													
GATE SIZE	Α	В	С	D1	D2	D3	E	E3	O.D.	B.C.	М	P 1	F
12	131/8	13½	101/4	83/4	81/8	11½	4	7	17½	15¾	1/2	1	1
15	161/8	17	121/4	83/4	81/8	11½	4	7	201/2	183/4	1/2	1	2
18	191/8	20	141/4	83/4	81/8	11½	4	7	23½	213/4	1/2	1	2
24	251/8	26½	16¾	83/4	81/8	11½	4	7	30 1/8	281/4	1/2	11/2	2
30	311/8	32½	19¾	10½	10 1/8	12	4½	7	36 1/8	341/4	1/2	1½	3
36	371/8	38½	24	101/4	10 <sup>3</sup> / <sub>8</sub>	12	4½	7½	42 %	401/4	1/2	1½	3
42	431/8	46	28	13	131/8	-	5½	-	48 %	461/4	1/2	11/2	3
48	491/8	52	31	13 1/8	13¾	-	5½	-	54 1/8	521/4	1/2	11/2	4
54	551/8	58	35	131/4	133/8	-	6½	-	60 %	581/4	5/8	2	4
60	611/8	64	38	151/4	15 <sup>3</sup> / <sub>8</sub>	-	6½	-	66 1/8	641/4	5/8	2	4
72	731/8	76	44½	171/8	171/4	-	71/4	-	78 1/8	761/4	5/8	2	4
84		DIMENSIONS ON APPLICATION											

NOTE: FOR PRELIMINARY DESIGN PURPOSES ONLY DO NOT USE FOR INSTALLATION UNLESS PART OF CERTIFIED & APPROVED SUBMITTAL



## TYPICAL SPECIFICATIONS SSF-41 STAINLESS STEEL DRAINAGE (FLAP) (TIDE) GATES

#### General

The flap gate shall be designed to allow free outflow and prevent backflow for maximum seating heads of 30 feet. Gates shall be Waterman Model SSF-41 or equal.

#### Construction

The frame shall be stainless steel of flatback, spigotback or flangeback design (or other specified design configuration as required) with seating surface inclined from vertical at a minimum of  $2\frac{1}{2}$  to assure positive closure. The stainless steel cover shall be attached to the frame in such a manner as to allow proper seating and full opening of cover. Built in stops shall be provided to prevent the cover from rotating sufficiently to become wedged in the open position. A resilient neoprene seal shall be attached to the inside of the frame opening and shall act as a seat for the cover to seal against. The seal shall be retained by a stainless steel ring bolted or welded to the frame.

The linkage system shall be of the double pivoted type, attached to fixed pivot points on cover and frame. Hinge links shall be of structural stainless steel shapes. The heavily reinforced hinge arm of the Model SSF-41 is fastened to the pivot lug by means of heavy stainless steel hinge pins inserted through a durable non-metallic bushing. The hinge pin is arranged in a double shear configuration at extremely close tolerances thus severely <u>limiting lateral movement</u>. This, in conjunction with the protruding rubber seat (in lieu of a recessed seat) insures positive seating at all times regardless of the angle of tidal action.

#### **Finish**

Mill finish on all surfaces.

#### **Materials**

Frame and Cover and Hinge Link - Stainless Steel - ASTM A-276, Type 304 or 316 as specified. Assembly Hardware - Stainless Steel Type 18-8.

